

# DIC SYSTEMS



**DIC OPTICAL**MEASURING
SYSTEMS




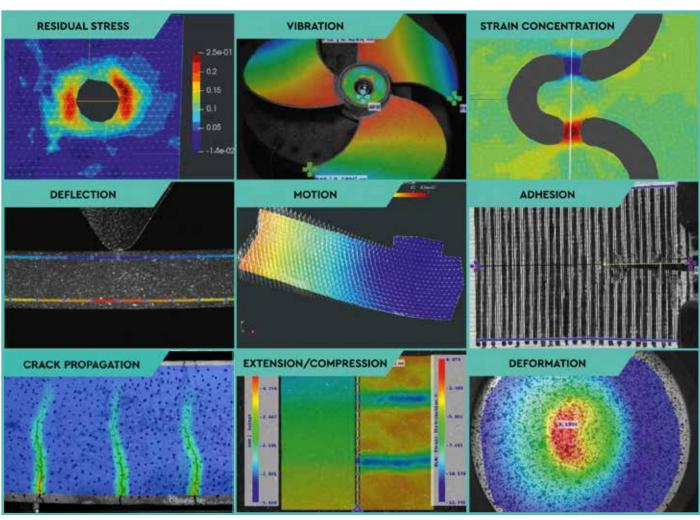














#### **KEY FEATURES**

- ► Optical Non-Contact Measurement Eliminates the risk of altering specimen behavior during experiments.
- ► High-Accuracy Full-Field Analysis Captures deformation and displacement across the entire visible area with high resolution.
- ➤ Quick Set-Up and Easy Operation Simple calibration and preparation allow for fast experiment setup and user-friendly operation.
- ► Natural Pattern and Feature Tracking Supports measurement on natural patterns or structures without additional sample preparation.
- ► Robust Algorithms for Industrial Applications Optimized for large deformations, thin samples, and real industrial and experimental engineering.

- ► Modularity and Scalability Suitable for applications ranging from small components to large-scale structures like aircraft wings.
- ➤ Universal Compatibility with UTM Systems Easily connects to almost any universal testing machine (UTM) and supports integration with FEM software for broader applications.
- ► Real-Time Visualization Provides detailed deformation mapping in real-time.
- ► Multi-Camera Stitching Capability Unlimited multicamera setups for covering extensive experimental areas.
- ► Direct Support by Developers Expert-level technical support directly from system developers ensures customer-focused solutions.

#### **LINE-BASED PROBES**



#### **Point**

A basic measuring probe for displacement determination.



#### **Bend Line**

A probe designed to be used during bending tests. Measures strain over a curved shape and enables the visualization of the strain distribution in real-time.



#### Line

An elementary measuring probe for strain and length determination.



#### **Extreme Line**

Advanced probe for axial neck detection, provides an improved E-modulus reading.



#### **Torsion Line**

Enables dual position angular twist and strain measurement.



## **Crack Probe**

Measures a crack lengthduring static or dynamic tests.



## **ROD Line**

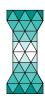
Advanced line measurement probe with axial neck detection feature for samples with oxide or rust layer.



#### Trans Line

Used for multi-positional transversal measurement with averaged and min/max width functions.


#### **FULL-FIELD PROBE**



## **DIC Area**


A full-field probe for strain and displacement distribution mapping. Supports evenly triangulated mesh as well as mesh based on user-defined points.





	FULL-FIELD PROBE	LINE BASED PROBES	POST PROCESS	REAL-TIME MEASUREMENT
DIC 3D-F DIC 2D-F	•	•	•	•
DIC 3D-FPP DIC 2D-FPP	•	•	•	×
DIC 3D-L DIC 2D-L	×	•	•	•
DIC 3D-LPP DIC 2D-LPP	×	•	•	×







## X-SIGHT 3D DIC SYSTEM

The X-Sight 3D DIC optical measuring system is versatile, complex, and easy to operate. X-Sight 3D is an adaptable system for sophisticated and varied stereoscopic strain analysis involving out-of-plane deformations and motion measurements. Its high accuracy and reliability guarantee robust data outputs for various applications, including high-speed imaging. The system can also be used as the most advanced customized optical extensometer.

With comprehensive post-processing analytic functionality, the system provides an efective way to validate FEM results, verify CAD models, and perform structural deformation analyses. X-Sight 3D can be equipped with a large variety of cameras, lenses, lights, and further optical accessories

datasheet



X-Sight DIC 3D video







## **TECHNICAL SPECIFICATIONS**

Product	Resolution [MPx]	Frame rate @ full resolution [Hz]	Interface	Measurement area [mm]			
				Class 0.5	Class 1	Class 2	
М5	2×5.0	75	USB3.0	130×110	260×220	520×440	
M16	2×16.1	23		330×180	660×360	1320×750	
M24	2×24.5	15		330×285	660×570	1320×1140	
M67	2×67.1	13.8	10GigE	410×410	820×820	1640×1640	

- ▶ In-Plane subpixel resolution: < 0.008%
- ► Out-of-Plane subpixel resolution: 0.016%
- ► Strain resolution 50 microstrains
  - 10 microstrains with time averaging
  - 5 microstrain in optical extensometer mode
- ▶ Strain range from 0.005% to > 2000%

- ▶ Measuring area (specimen size) range from 1 mm to 100 m
  - < 10 mm specimen must be measured with a special microscope
  - > 10 m specimen can only be calibrated using the LOCF (Large Object Calibration Function)
- DIC of natural patterns, speckle patterns, image features and markers

## SYSTEM COMPONENTS

- ▶ 2 × low-noise camera
- ► calibration grids & speckle kit
- ► camera mount
- ► standard lenses of chosen focal length
- ► battery LED lighting
- ► transport box, cables and power sources
- ► converter 4-channel A/D, 2-channel D/A
- ► USB license dongle with installation SW
- ► installation assistance and training
- ► 24 hrs of engineering support over 12 months





## X-SIGHT 2D DIC SYSTEM

The X-Sight 2D DIC system is a straightforward single- or multi-camera measuring device suitable for experimental validation of your designs, calculations, and numerical simulations. It is ideal for assessing various mechanical characteristics of your machines, assemblies, and structures.

Equipped with advanced digital image correlation software, X-Sight 2D DIC provides precise and accurate real-time strain and deformation measurement and delivers results with nanometric resolution. Software postprocessing allows for comfortable browsing and reassessment of stored data from previous measurements.

previous measurements. The system can also be used as the most advanced customized optical extensometer and can be easily upgraded to X-Sight 3D DIC.



## **TECHNICAL SPECIFICATIONS**

Product	Resolution [MPx]	Frame rate @ full resolution [Hz]	Interface -	Mea	Measurement area [mm]		
				Class 0.5	Class 1	Class 2	
М5	5.0	75	USB3.0	130×110	260×220	520×440	
M16	16.1	23		330×180	660×360	1320×750	
M24	24.5	15		330×285	660×570	1320×1140	
M67	67.1	13.8	10GigE	410×410	820×820	1640×1640	

- ► In-Plane subpixel resolution: < 0.008%
- ► Out-of-Plane movement reduced by special lens type (optional)
- ► Strain resolution 50 microstrains
  - 10 microstrains with time averaging
  - 5 microstrain in optical extensometer mode

- ► Strain range from 0.005% to > 2000%
- ▶ Measuring area (specimen size) range from 1 mm to 100 m
  - < 5 mm specimen must be measured with a special microscope
  - > 10 m specimen can only be calibrated using the LOCF (Large Object Calibration Function)
- ► DIC of natural patterns, speckle patterns, image features and markers

## SYSTEM COMPONENTS

- ▶ 2 × low-noise camera
- ► calibration grids & speckle kit
- ► camera mount
- > standard lenses of chosen focal length
- ► battery LED lighting

- ► transport box, cables and power sources
- ► converter 4-channel A/D, 2-channel D/A
- ► USB license dongle with installation SW
- ▶ installation assistance and training
- ▶ 24 hrs of engineering support over 12 months



## 2D - 3D DIC UPGRADE

- ► Additional camera & stereobar mount
- ▶ 3D DIC software module





## **SOFTWARE KIT**

The X-Sight DIC Software Kit offers a complete solution for 2D and 3D Digital Image Correlation (DIC), delivering precise strain and stress measurements across a variety of applications. Compatible with custom hardware setups, it allows seamless integration of cameras, lighting, and other components to suit your specific needs.

The kit includes calibration grids, a USB dongle, and all necessary tools for quick setup, along with expert support and software updates to ensure optimal performance.

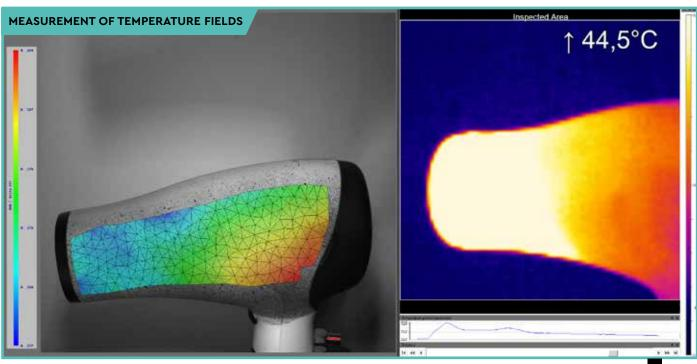


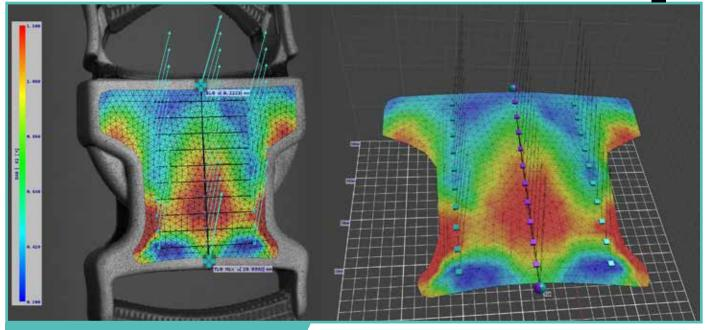


## **CONSUMER PRODUCTS**

Digital Image Correlation (DIC) has become a valuable tool for evaluating the performance, safety, and durability of everyday consumer products. By providing detailed insights into material behavior under real-world conditions, DIC systems help optimize designs, reduce testing time, and lower development costs.





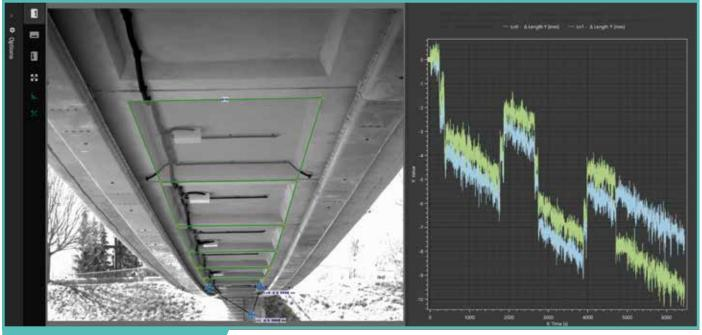


STRENGTH AND DURABILITY TESTING OF BUCKLE

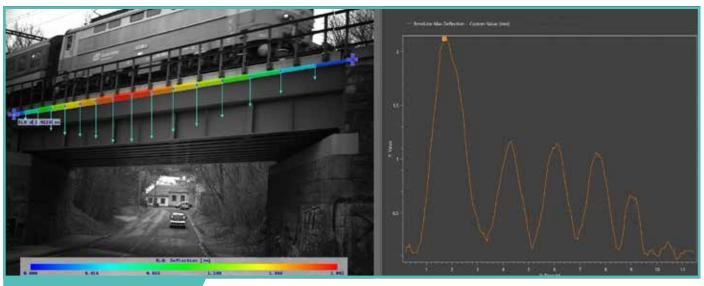


## **CIVIL ENGINEERING**

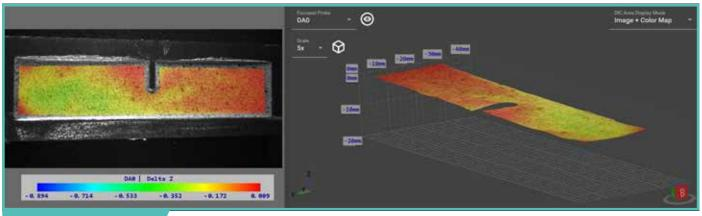
Monitoring the structural integrity of large infrastructure components, such as bridges, is critical for ensuring safety and efficient maintenance. DIC provides precise, full-field measurements that surpass traditional methods, enabling accurate evaluation of deformation and early detection of structural issues to extend the lifespan of these vital structures.



STATIC LOAD TESTING OF A BRIDGE



ANALYSIS OF RAILWAY BRIDGE




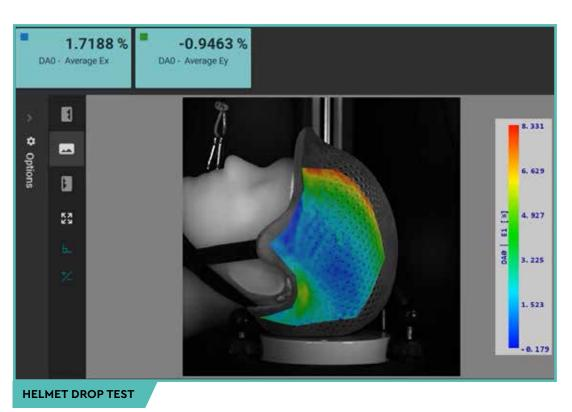
**CONCRETE STIFFENING** 



## **HIGH SPEED**

High-speed testing with DIC captures rapid events, such as impacts, explosions, or shock waves, providing precise full-field deformation and strain data. This enables detailed analysis of dynamic material behavior under extreme conditions, essential for industries like aerospace, automotive, and defense.

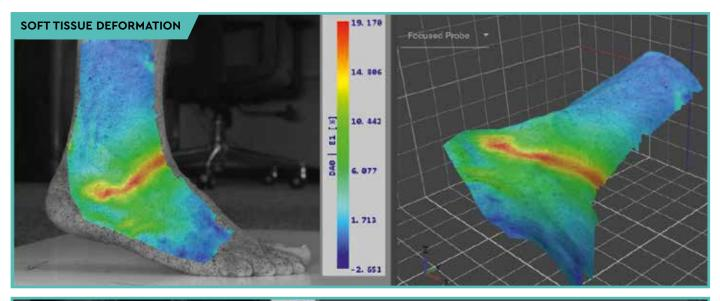


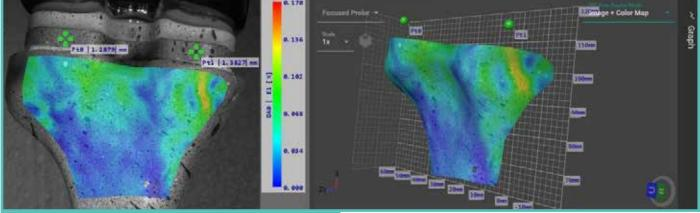




#### **BIOMECHANICS**

Biomedical engineering bridges the gap between medicine and engineering, applying advanced technologies to improve healthcare. Stereo DIC systems are used to measure strain on biological materials like hearts, aortas, skin, bones, and tendons, aiding in the development of prosthetics and medical treatments. Additionally, volumetric software provides detailed insights into brain tissue and bone structures, advancing our understanding of complex biological systems.



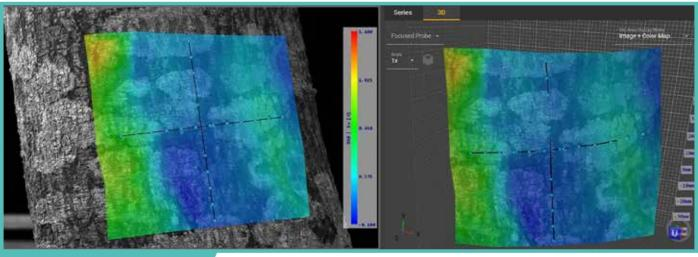


TOTAL KNEE ENDOPROSTHESIS INFLUENCE ON FEMUR

APOSTOLOPOULOS, Yasileios. Biomechanickéa klinické srovnaní totální náhrady kolenního kloubu typu All-poly a Metal-backed Online. Disertační práce. Brno: Masarykova univerzita, Lékařská fakulta. 2024. Dostupné z: https://is.muni.cz/th/le1t7/. [cit. 2024-04-18]., nd.

## **ENVIROMENTAL MONITORING**

DIC systems provide precise data for analyzing natural structures, such as tree stability, soil erosion, and rockfall risks, aiding in hazard prediction and conservation efforts.detailed insights into brain tissue and bone structures, advancing our understanding of complex biological systems.

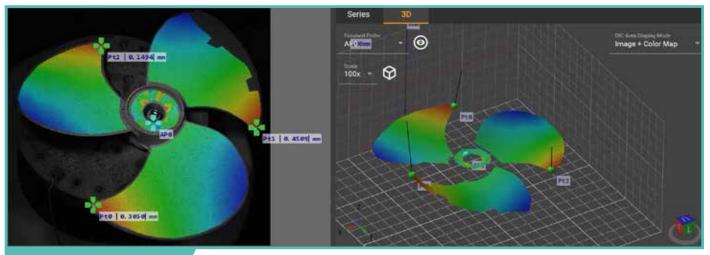


DIC ANALYSIS OF TREE GROWTH

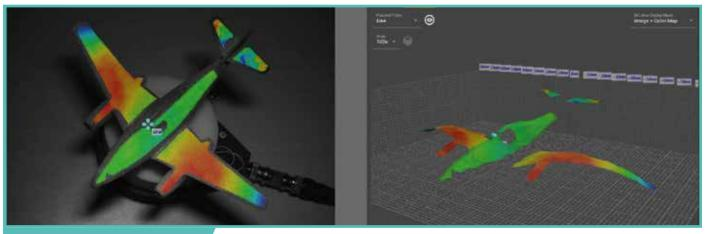


## **VIBRATIONS**

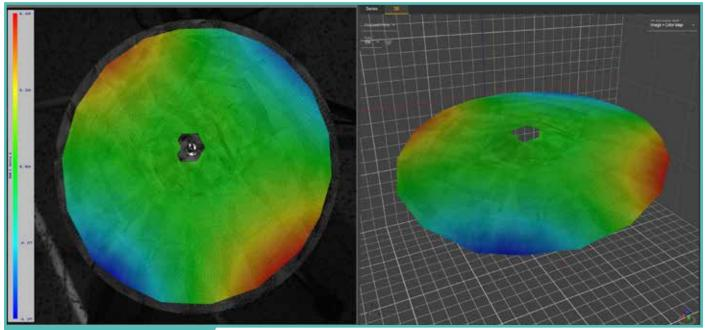
Modern demands for high reliability and durability in machines, electronics, and mechanical components require dynamic measurements beyond static stress/strain analysis. DIC-based Vibration Analysis provides precise insights into dynamic material deformation and strain, meeting the needs of advanced performance evaluation.



**DYNAMIC RESPONSE OF FAN** 



**MODAL SHAPE VISUALIZATION** 



**OPERATIONAL MODAL ANALYSIS** 













